



- Miniature design
- **▶** Lightweight stainless steel construction
- Long life, high performance
- Up to 500 bar pressure range

The miniature design of the EPT 1200 and EPT 1500 series uses a hermetically welded, thin film measuring cell, coupled with high level output circuitry.

This technology ensures this sensor is suitable for some of industries harshest environments, including automotive, industrial hydraulics, refrigeration, off-road, construction and agricultural applications.

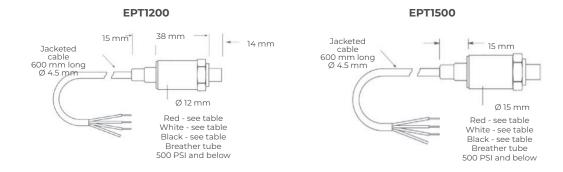
The EPT1200 and EPT1500 series offer measurements in gauge pressure, with ranges up to 35 bar (EPT1500) and up to 500 bar (EPT1200) and are backed by a one-year warranty.

Specifications							
Performance							
Accuracy at RT	% of measuring range <0.50 BFSL ≤ 0.125	(including non-linearity, Hysteresis, repeatability, zero point displacement and final adjustment according to IEC 61298-2					
Non-linearity	% of measuring range ≤ 0.15						
Repeatability	% of measuring range ≤ 0.10						
Stability / year	% of measuring range ≤ 0.10						
Overload pressure	Up to 2x nominal pressure						
Burst pressure	Up to 3x nominal pressure						
Pressure cycles	> 10 Million						
Environment							
Temperature [°C]: Measuring medium Environment Storage Compensated range	-40+125 -40+125 -40+125 -20+85						
Temperature coefficient within t	he compensated range:						
Medium TC offset	% of measuring range ≤ 0.15/10K						
Mittlerer TC range	% of measuring range ≤ 0.15/10K	% of measuring range ≤ 0.15/10K					
Total error	% of measuring range -40 °C 2.00% % of measuring range 105 °C 2.00%	% of measuring range -40 °C 2.00% % of measuring range 105 °C 2.00%					
Shock	1000 G, 11 msec., 1/2 Sine						
Vibration	16 G peak, 20 to 2000 Hz						
Protection class	IP 67						



Specifications				
Electronics				
Excitation 5 VDC for 0.5 - 4.5 V output 10 - 32 VDC for 0 - 5 V, 1 - 5 V output				
Output impedance	< 100 Ω			
Current consumption	< 10 mA			
Reverse voltage protection	tion Yes			
Mechanics				
Wetted parts	17-4PH stainless steel			
Housing	304 stainless steel			
Pressure port	see select table			
Electrical connection	see select table			
Weight	< 25g			

Dimensions



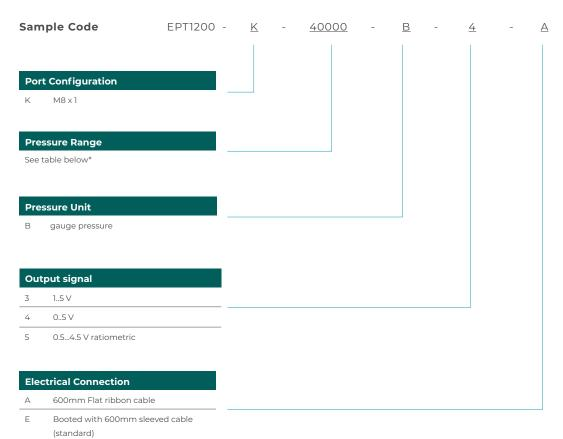
Wiring

Connection colour codes	Output	Red	Black	White	
	0,5 - 4,5V, 1 - 5 V , 0 - 5 V	+ Supply	- Supply	Output	



Ordering information

(Please use the characters in the chart below to create your product code)



Pressure Range										
Bar	10*	16*	25	40	60	100	160	250	400	500
Order Code	01000	01600	02500	04000	06000	10000	16000	25000	40000	50000

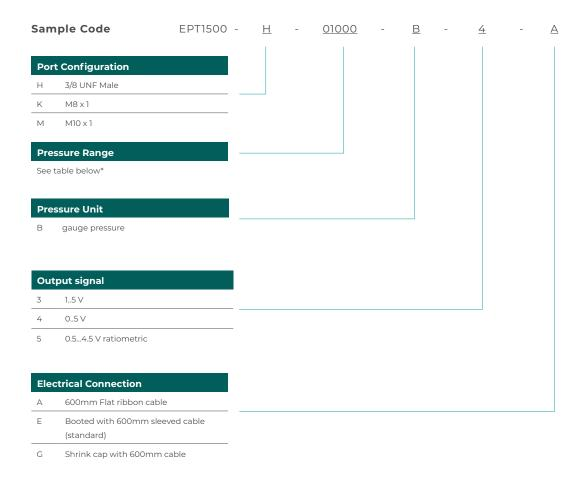
^{*}Accuracy \leq 1% instead of 0,5% for the pressure range \leq 20 bar

If you require a customized solution for your program contact our sales team.



Ordering information

(Please use the characters in the chart below to create your product code)



Pressure Range										
Bar	0,6	1,0	1,6	2,5	4	6	10	16	25	35
Order Code	00060	00100	00160	00250	00400	00600	01000	01600	02500	03500

The EPT1200 and EPT1500 series are backed by a 1 Year Warranty. The purchaser is responsible for compatibility of the media, functional adequacy and correct installation of the transmitter.

If you require a customized solution for your program contact our sales team.